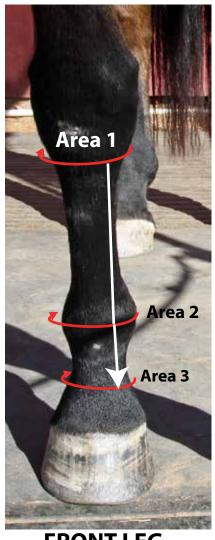
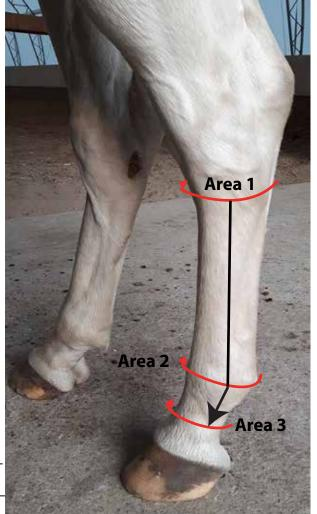
Measure for Custom Pullover or Hook & Loop Silver Whinnys Measure around the leg at Areas, 1, 2,3 and the length. Use a soft sewing measuring tape.



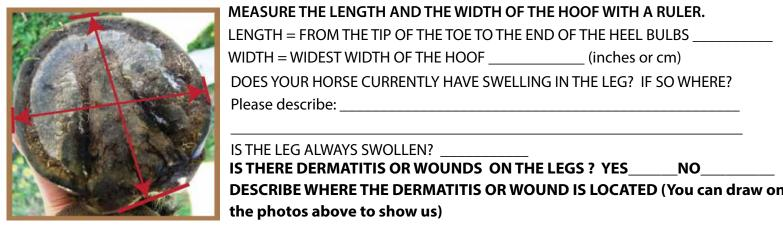
t Aleas, 1, 2,5 and the leng
FRONT LEG
Area 1 =
Area 2 =
Area 3 =
REAR LEG
Area 1 =
Area 2 =
Area 3 =
LENGTH OF THE LEG =
From the Area 1 line down

to the Area 3 Line. Measure down the side of the legs to get the length. Front leg length: _____ Rear leg length:____



FRONT LEG

REAR LEG



WILL YOUR HORSE ALLOW YOU TO PICK UP ITS HOOVES SO THAT SOX CAN BE PULLED ONTO THE LEG? (If you have difficulty in picking up the feet or your horse is unstable, Hook & Loop Sox would be safer for you to use.

CHOOSE THE SILVER WHINNYS CUSTOM SOX THAT YOU WANT/NEED

PULL OVER SOX Cost pr sock Construction: \$20.00 Cost of Contruction per sock: plus the cost of the sox used to make them.

HOOK & LOOP (VELCRO _____ \$25.00 plus the cost of the socks used to make them.

It takes a minimum of 1.5 sox to make one sock depending on the size of the legs. Very large draft horses, can use 2 sox to make one sock.

PLEASE EMAIL PHOTOS OF THE INVOLVED LEGS ALONG WITH THIS COMPLETE MEASURING FORM TO INFO@SOXFORHORSES.COM AND CALL US TO ORDER: 850-907-5724